J TECHNIK

Do88 WC-290 Test Fitment Report BMW F20 M135i Pre-LCI

> 23 Tannery Lane Singapore 347785

4 October 2022




WC-290

OEM Equivalent: 17118672103

BMW F20 M135I PRE-LCI

OEM Equivalent: 17118672104


The coolant return port found on customer vehicle, BMW F20 M135i Pre-LCI is positioned below the thermostat. All other connectors remain the same.






- Replace existing coolant return line with 17127648644 (picture above)
- From the tail end of the pipe, cut out approximately 5.5cm (indicated in green)
- The tail end of the pipe is essentially a reducer (large to small diameter), after cutting away the excess it can be difficult to install the pipe. We recommend to add some grease to aid the installation process





- With the new coolant return line now ready, route it under the thermostat pipe, and away from the thermostat and oil lines.
- Ensure that the new coolant return line does not have any kinks
- If there are kinks present, you may cut away approximately 0.3-0.5cm from the tail end and re-fit the pipe
- Ensure the tail end of the new coolant return line is fitted snugly and installed with the **new spring hose clamp**





- With the oil pipe holder, shift to the left as much as possible
- This pulls the oil lines slightly away and this avoids contact between the new coolant return line and oil lines
- No bracket required to change its position
- Re-attach oil pipe holder with the existing 10mm nut.



- Radiator fits nicely with no issues
- Reconnect all coolant connections and perform pressure test.
- Reinstall all components and you are set!